

Important information and disclaimer

This Presentation has been prepared by Seacrest Petroleo Bermuda Limited ("Seacrest Petroleo" or the "Company") exclusively for information purposes.

Statements in this Presentation, including those regarding the possible or assumed future or other performance of the Company or its industry or other trend projections, constitute forward-looking statements. Forward-looking statements concern future circumstances and results and other statements that are not historical facts, sometimes identified by the words "believes", "expects", "predicts", "intends", "projects", "plans", "estimates", "aims", "foresees", "anticipates", "anticipates", "targets", and similar expressions. By their nature, forward-looking statements involve known and unknown risks, uncertainties, assumptions and other factors because they relate to events and depend on circumstances that will occur in the future, whether or not outside the control of the Company. Such factors may cause actual results, performance or developments to differ materially from those expressed or implied by such forward-looking statements. Accordingly, there can be no assurance that such forward-looking statements will prove to be correct. You should not place undue reliance on forward-looking statements. They speak only as at the date of this Presentation, and the Company does not undertake any obligation to update these forward-looking statements if not required to do so for regulatory purposes. Past performance does not guarantee or predict future performance. Moreover, the Company and its affiliates, and its and their respective directors, officers, employees and agents, do not undertake any obligation to review, update or confirm expectations or estimates or to release any revisions to any forward-looking statements to reflect events that occur or circumstances that arise in relation to the content of this Presentation.

Neither the Company nor any of its affiliates, or its or their respective directors, officers, employees or agents, makes any representation or warranty, express or implied, that any transaction has been or may be effected on the terms or in the manner stated in this Presentation, or at all, or as to the achievement or reasonableness of future projections, management targets, estimates, prospects or returns, if any.

This Presentation shall not be construed as a prospectus or an offer to sell, or a solicitation of an offer to buy, any security or any business or assets, nor to enter into any agreement or contract with any recipient of the Presentation or any other person, and nothing contained herein shall form the basis of, or be relied on in connection with, any contract or commitment whatsoever. In particular, it must not be used in making any investment decision. In accordance with the above, this Presentation does not constitute, and should not be construed as, an offer to sell or the solicitation of an offer to buy any security in the United States or any other jurisdiction and there will not be any sale of securities in any state or jurisdiction in which such offer, solicitation or sale would be unlawful prior to registration or qualification under the applicable securities laws of such state or jurisdiction. This Presentation is not intended for distribution to, or use by, any person in any jurisdiction where such distribution or use would be contrary to local laws or regulations.

This Presentation may include non-Generally Accepted Accounting Principles (GAAP)/ International Financial Reporting Standards (IFRS) financial measures. The Company presents non-GAAP/IFRS measures when it believes that the additional information is useful and meaningful to investors. Any non-GAAP/IFRS financial measures contained in this Presentation are not measures of financial performance calculated in accordance with GAAP/IFRS and should not be considered replacements or alternatives to net income or loss, cash flow from operations or other GAAP/IFRS measures of operating performance or liquidity. Non-GAAP/IFRS financial measures should be viewed in addition to, are not intended to be a substitute for, and should not be considered in isolation from, analysis of the Company's results reported in accordance with the accounting practices adopted by the GAAP/IFRS, as issued by the Financial Accounting Standards Board (FASB)/International Accounting Standards Board, as applicable. Notwithstanding these limitations, and in conjunction with other accounting and financial information available, the Company's management considers such non-GAAP/IFRS financial measures reasonable indicators for company against the Company's principal competitors.

THIS PRESENTATION HAS NOT BEEN REVIEWED BY OR REGISTERED WITH ANY PUBLIC AUTHORITY OR STOCK EXCHANGE, IS NOT A KEY INFORMATION DOCUMENT ("KID") UNDER THE REGULATION 2016/653/EU (THE "PRIIPS REGULATION") AND DOES NOT CONSTITUTE A PROSPECTUS UNDER THE EU PROSPECTUS REGULATION (REGULATION 2017/1129/EU), AS AMENDED.

In the event that this Presentation is distributed in the United Kingdom, it shall be directed only at persons who are either "investment professionals" for the purposes of Article 19(5) of the UK Financial Services and Markets Act 2000 (Financial Promotion) Order 2005 (the "**Order**") or high net worth companies and other persons to whom it may lawfully be communicated in accordance with Article 49(2)(a) to (d) of the Order (all such persons together being referred to as "**Relevant Persons**"). Any person who is not a Relevant Person must not act or rely on this Presentation or any of it. This Presentation is not a prospectus for the purposes of Section 85(1) of the UK Financial Services and Markets Act 2000, as amended ("**FSMA**"). Accordingly, this Presentation has not been approved as a prospectus by the UK Financial Services Authority ("FSA") under Section 87A of FSMA and has not been filed with the FSA pursuant to the UK Prospectus Rules nor has it been approved by a person authorized under FSMA.

This Presentation speaks only as of the date set out on its cover. There may have been changes in matters that affect the Company and its subsidiaries (the "**Group**") subsequent to the date of this Presentation. Neither the delivery of this Presentation nor any further discussions of the Company with any of the recipients shall, under any circumstances, create any implication that there has been no change in the affairs of the Group since such date. The Company does not undertake any obligation to amend, correct or update this Presentation or to provide any additional information about any matters unless required to do so for regulatory purposes.

Today's presenters



Scott Aitken President of the Executive Committee



Torgeir Dagsleth Chief Financial Officer





Agenda

- 2023 highlights
- 2024 plans and ambitions
- Financial review
- Summary and outlook
- Appendix



Fourth quarter 2023 highlights

Oil production above revised guidance

- Fourth quarter 7 409 bopd, down 12% q-o-q and up 20% y-o-y
- Full year production 7 646 bopd above latest production guidance
- Faster than expected recovery from November offtake issues

Production costs impacted by offtake issues

- Up 15% q-o-q and down 6% y-o-y
- Q4 impact from lower volumes and costs related to offtaker force majeure
- Full year USD 23.8/boe in line with revised guidance

Improving financial position

- EBITDA USD 12.0 million, rising for three quarters in a row
- USD 26 million private placement completed in Q4
- USD 80 million unsecured senior bond issue in Q1'24





2023 performance in context

Seacrest Petroleo

Successes

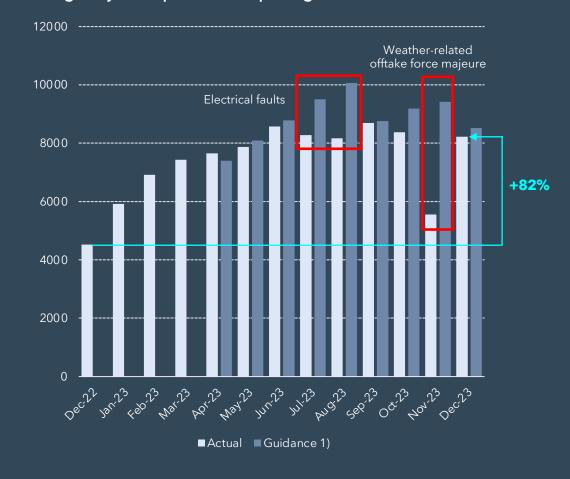
- USD 260m IPO in February the largest upstream oil IPO of the year
- 82% oil production growth December '22 to December '23
 - Additional 3 700 bopd generated from 91 well workovers executed on plan
 - Generated over 2 mmbbls of Proven Developed Producing reserves
 - Increased well reliability (MTBF) from 10 months¹ to 22 months in two years
 - In line with PDP + PDNP CPR production rate adjusting for external events
- Low Lost Time Injury Rate of 0.38/million working hours
- Completed 96 projects to improve resilience during the rainy season
- Raised an additional USD 106 million to support growth (equity and bonds)

Challenges and learning

- One and a half month's delay to Norte Capixaba closing
- Electrical reliability issues in the third quarter
- Infill drilling programme commenced and initial learnings captured for 2024 programme
- Weather-related offtake force majeure in the fourth quarter
- Terminal pipeline successfully tested, but Petrobras certification revisions moved to March 2024

1 - Cricaré only

Exiting the year as planned, despite significant headwinds



1 - April guidance for April - August and September guidance for September - December

2023 scorecard

| | Original guidance 3) | Latest guidance 4) | Actual 2023 | Comment |
|---------------------------------|----------------------|--------------------|-------------------|---|
| Oil production | 8 700 - 8 900 | 7 400 - 7 600 | 7 646 -13% | Electrical issues, rescheduled infill drilling and weather-related offtake force majeure with ~250 bopd negative impact on 2023 average |
| Production cost 1) USD/boe | 24 - 26 | 22 - 24 | 23.8 | ~USD 0.7/boe impact from offtake issue |
| Capex ²⁾ USD million | 26 | 26 | 24.6 | Including 91 workovers and 8 batch-drilled wells in progress at end of 2023 |
| Dividend | 0 | 0 | 0 🔽 | |
| Petrobas payments USD million | 35 | 35 | 35 🔽 | Paid on schedule |

³⁾ April guidance4) 21 November 2023



Excluding storage costs, royalties and acquired oil
 Excluding Norte Capixaba acquisition and lease payments



Infill drilling: The engine of long-term growth - rapid low-cost learning with initial drilling

Results

- Reservoir net thickness met or exceeded pre-drill expectations
- First two wells nearing end of steam cycle, first production imminent

... with an initial learning curve

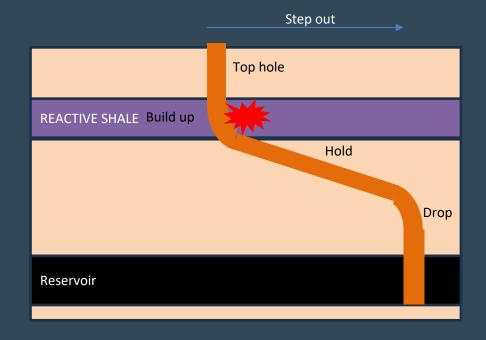
- First well: vertical well deviated from target due to delayed arrival of directional drilling tool and slower than planned due to poor mud pump and solids control rig equipment performance
- Second well: directional well on target but slower than planned due to poor mud pump performance
- Third well: directional well close to planned time performance envelope after mud pump upgrades. Drill became stuck within 100m of target depth and requires mechanical sidetrack
- Rig non-productive time cut by 80% from first to third well

Typical learning curve issues - now corrected - in the initial stage of 300-well programme



Illustration of challenges with third well

- Drill became stuck in the drop phase 100m above target total depth
- "Key seating" problem in shallow reactive shale with over-aggressive building of drilling angle
- Currently assessing alternative well designs to avoid recurrence
- Issue did not occur with well 2 due to its shorter step-out







Ramp-up plan for 2024 - largest onshore drilling programme in Brazil

- Identified optimization opportunities from first batch of infill wells and will add rigs at intervals to allow absorption and learnings
 - Updating well designs
 - Upgrading to mid-size and heavy rigs following tender
- Taking advantage of wider rig availability from declining activity by peers
 - Three rigs contracted, fourth in negotiation for Q2 and Q3 mobilisation
- High-graded 150 workover targets and identified 51 with payback periods under 9 months
- Identified production bottlenecks and efficiency improvements
- Developing capacity to deliver more complex projects

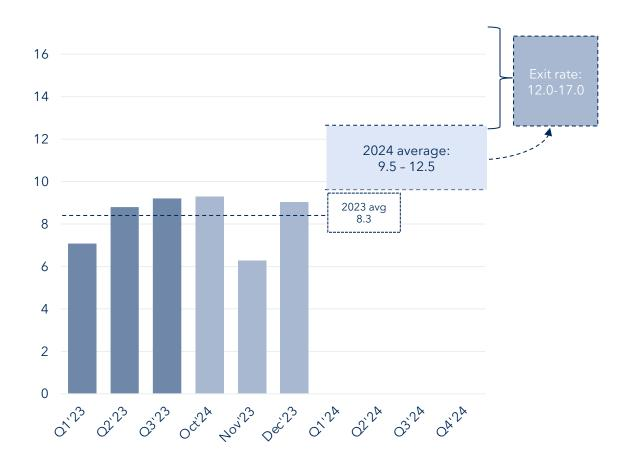
Action plan is in place to improve operational performance and to ensure profitable growth in 2024

| Focus on workovers Execution and ramp-up | | | | |
|---|---|--|----|-------------------|
| 2 new wells Inhambu | Restart infill drilling | 40 - 50 new wells | | Continued ramp-up |
| Contracted 3 fit for purpose rigs at favourable terms | First offtake of IMO 2020 compliant oil | Further cost efficiency improvements and higher production | | |
| Q1 | Q2 | Q3 | Q4 | 2025 |

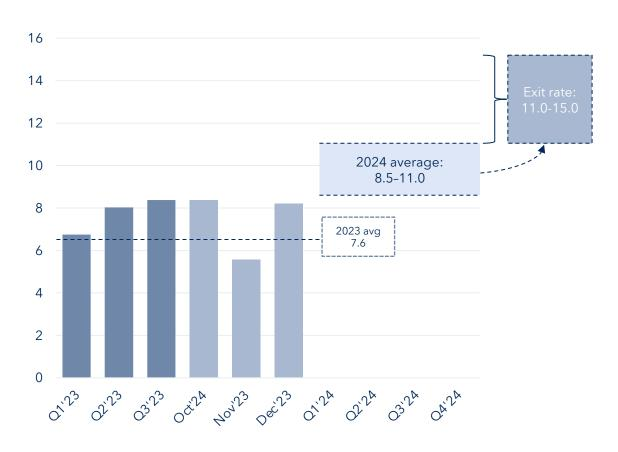


2024 production guidance

Total production guidance 2024 ('000 boepd)



Oil production guidance 2024 ('000 bopd)

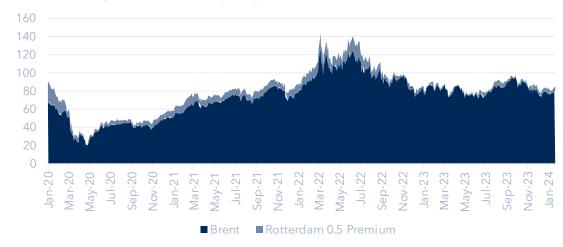


Work at Terminal Norte Capixaba

All set for premium product sales

- Successfully completed terminal pipeline and monobuoy hydro testing and awaiting formal certification following ongoing revisions by Petrobras by end Q1'24
- The ability to deliver IMO 2020-spec VLSFO will result in improved price realisations at or above Brent
- Adding >40% tank capacity in line with mid-term production growth











Continued focus on production cost

Production cost per boe produced

USD per boe, excluding storage costs, royalties and purchased oil



Calculation of production cost per boe amended to reflect actual production cost less adjustment (previously used over/underlift multiplier based on cost gross-up including gas). Historicals have been restated.



- Q4'23 reflects lower production and extra costs related to temporary production curtailment driven by offtaker force majeure equivalent to ~USD 3/boe
- 2024 production cost guided at USD 20-24/boe excluding storage/terminal costs and royalties
- Maintain life-of-field plan of USD 15/boe excluding storage/terminal costs and royalties



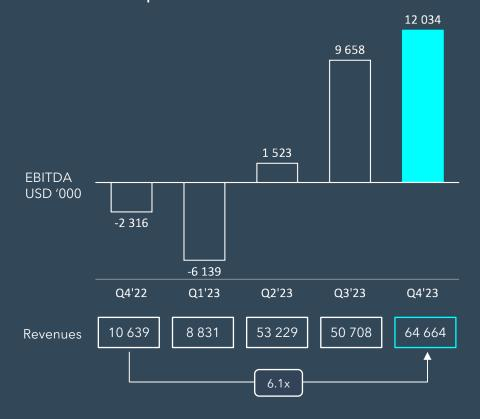
Key Financials

| USD '000 | Q4'23 | Q3'23 | Q4'22 |
|------------------------------|----------|----------|----------|
| Petroleum revenues | 64 664 | 50 708 | 10 639 |
| EBITDA 1 | 12 034 | 9 658 | (2 316) |
| Operating profit / (loss) | (11 122) | 489 | (7 911) |
| Profit / (loss) before taxes | (9 642) | (47 021) | (45 065) |
| Production cost (USD/boe) | 27.8 | 24.2 | 29.6 |
| CFFO 1 | 21 796 | 3 329 | (4 975) |
| Capex | 17 851 | 9 465 | 1 117 |
| Adjusted NIBD | 332 507 | 317 367 | 72 305 |
| EPS (USD) | (0.040) | (0.087) | (0.161) |



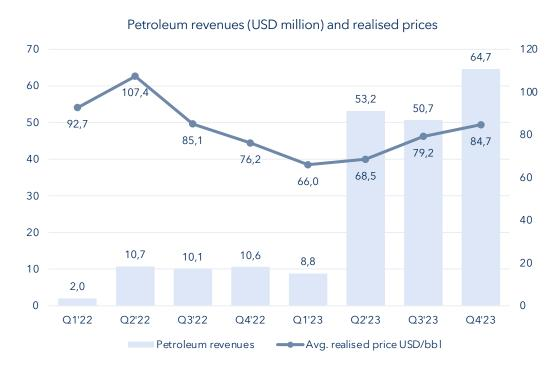
Following the Norte Capixaba acquisition:

- Higher revenues due to higher realized prices and more off-takes
- Continued with positive EBITDA on lower costs



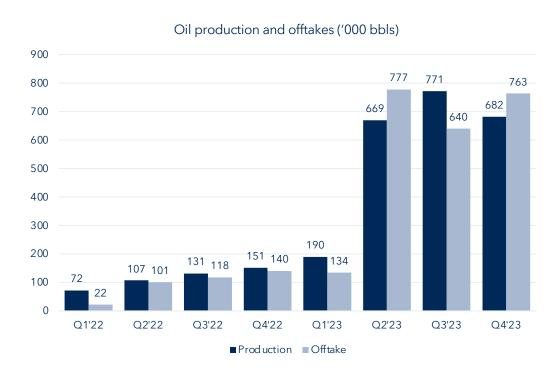
Petroleum revenues

Revenues and pricing¹



- Q4'23 revenues up 28% sequentially due to:
 - Offtake volumes up 19% despite weather-related issues in the quarter
 - Realised prices improved 7% on higher overall oil prices

Oil production and offtakes





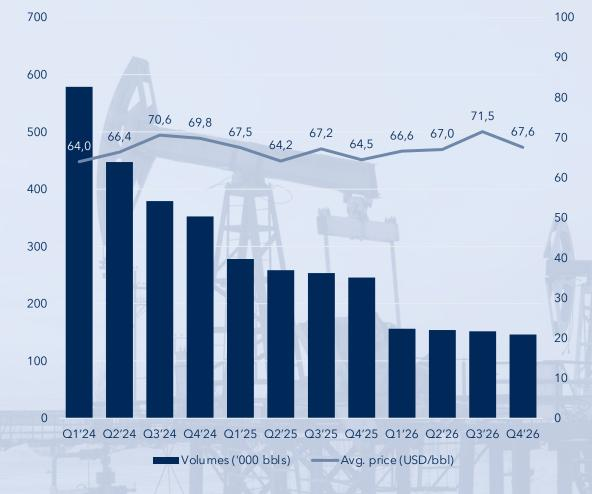
Oil price hedge position

| Balance sheet exposure and P&L | Q1′23 | Q2′23 | Q3′23 | Q4′23 |
|---|----------|----------|----------|----------|
| Notional exposure at reporting date ('000 bbls) | 2 242 | 3 368 | 3 508 | 3 403 |
| Hedged price (average) (USD/bbl) | USD 63 | USD 67 | USD 67 | USD 67 |
| Forward rate (average) (USD/bbl) | USD 75 | USD 72 | USD 82 | USD 75 |
| Fair value (USD '000) | (28 220) | (18 061) | (49 280) | (25 788) |
| P&L (USD '000) | 7 057 | 7 485 | (32 097) | 17 847 |

| Quarter | Volumes (bbls) | Average price (USD/bbl) |
|---------|----------------|-------------------------|
| Q1′24 | 578 905 | 64.0 |
| Q2′24 | 447 513 | 66.4 |
| Q3′24 | 379 463 | 70.6 |
| Q4′24 | 352 444 | 69.8 |
| Q1′25 | 277 901 | 67.5 |
| Q2′25 | 258 601 | 64.2 |
| Q3′25 | 253 542 | 67.2 |
| Q4'25 | 245 752 | 64.5 |
| Q1′26 | 156 507 | 66.6 |
| Q2′26 | 154 293 | 67.0 |
| Q3′26 | 151 551 | 71.5 |
| Q4′26 | 146 412 | 67.6 |







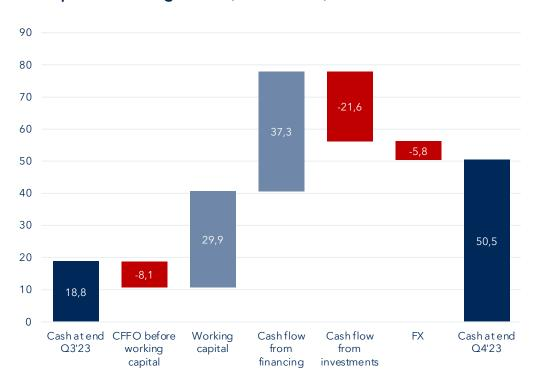


Cash flows

CFFO and Capex (USD million)

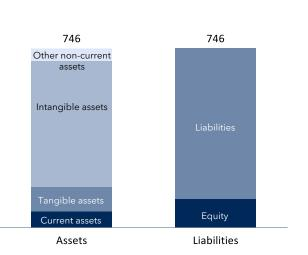


Cash position during Q4'23 (USD million)

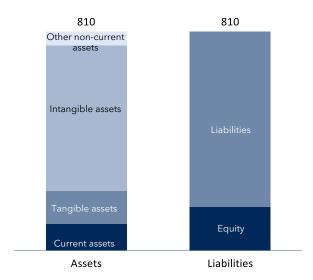


Capitalisation

Q3 2023 USD million



Q4 2023 USD million



- USD 64 million increase in total assets
 - Cash position strengthened by USD 31.6 million
- Liabilities increased by approximately USD 20 million
- Adjusted net-interest bearing debt USD 333 million, up from USD 317 million in Q3'23
- Equity ratio 20%, up from 16% in Q3'23 due to USD 25 million private placement
- USD 80 million in senior unsecured bonds raised in January '24



USD 300 million new credit agreement

- Syndicate of four banks in Brazil led by Morgan Stanley Senior Funding Inc
- Coupon: SOFR + 7.6% p.a. quarterly
- Tenor: 5 years
 - Amortising in years 3-5 on a flexible schedule
- Call option after one year
 - Premium Y2: 3.5%, Y3: 1.75%, Y4-5: 0%
- Oil price hedging requirement

USD 80 million senior unsecured bond

- Coupon: 16% p.a. fixed rate
- Tenor: 3 years
- Call option
 - Premium Y0.5: 16%, Y1: 10.7%, Y1.5: 8%, Y2: 5.33%, Y2.5: 0.5%



2024 outlook and guidance





Notes

- Production and capex guidance depends on drilling timing, well productivity, and weather
- Acceleration of activity in 2H 2024
- Petrobras payments include interest for Cricare payments
- No dividends planned for 2024
- CPR is expected to be renewed by April 2024

^{1.} Excluding storage costs, royalties and purchased oil

Excluding Norte Capixaba transaction ('23) and lease payments



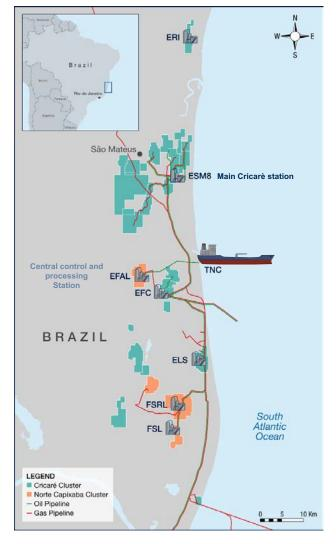


Summary

- Successfully managed operational headwinds during 2023
- 22% increase in oil production y-o-y with strong exit rate levels
- Stronger financial position following USD 106m debt and equity raise
- Production ramp-up plan accelerating from H2'24
- Certification of terminal for IMO 2020 by end Q1′24
- Long-term guidance of more than tripling oil production within 2027
- Commenced 300 well drilling programme the largest drilling programme onshore Brazil



Fully integrated infrastructure and large diversified reserve base





CRICARÉ CLUSTER (from Q1'22)

26 onshore fields

138 producing wells



c. 2k barrels of oil produced per day



NORTE CAPIXABA CLUSTER

(from Q2'23)



5 onshore fields

159 producing wells



c. 6k barrels of oil produced per day



TERMINAL NORTE CAPIXABA (from Q2'23)



Direct access to domestic and international oil markets



500 kbbl storage capacity



2022 CPR estimates

1P reserves

85 mmboe

Oil & gas in place

1.2 bnboe

Reserve to Production (2023)

45 yrs

Target oil production 2027

> 30k bbls/d

2P reserves

140 mmboe

2P Target oil recovery

29%

17% to date

Full cycle opex

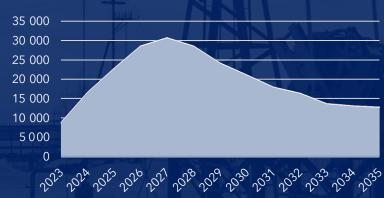
\$ 18/boe

Full cycle capex

\$ 4/bbl

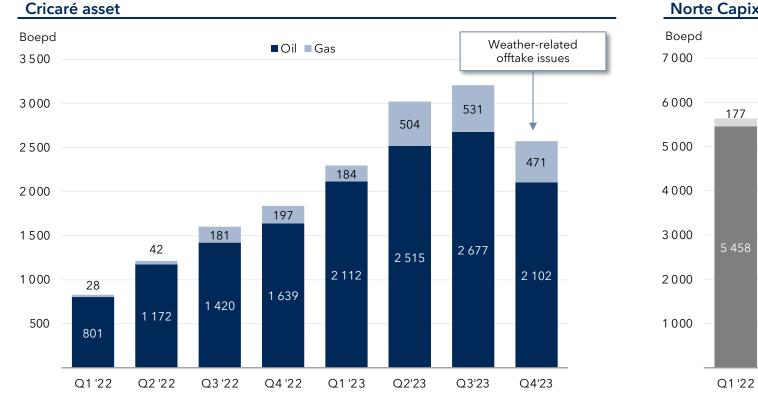
(incl. abex)

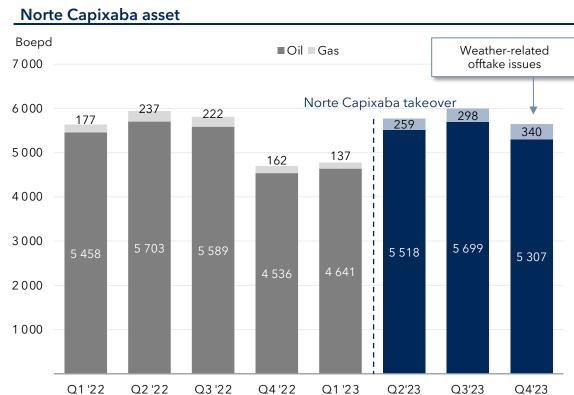
2P Oil production profile (bbld) - D&M 2022 CPR





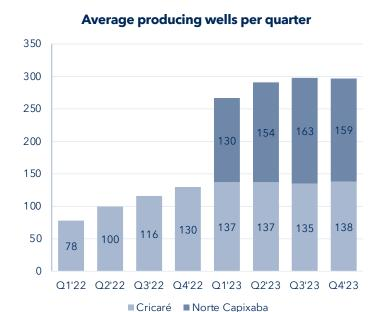
Fourth quarter 2023 production





- Overall production reduced in 40'23 due to an exceptional combination of weather events that delayed offtake, resulting in storage reaching capacity.
- Faster than expected recovery resulted in full year oil production average of 7,646 bbls/d, above guidance of 7,400-7,600 bbls/d
- Cricare production includes Inhambu field (transferred to Norte Capixaba in 4Q'23) in these charts for comparability to previous periods

Fourth quarter 2023 well performance



Stable wells in production

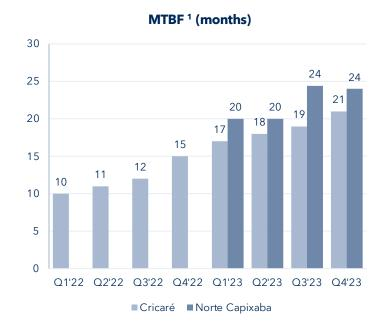
- Less efforts to raise producing wells due to production curtailment impact
- Drilling at Inhambu started in September, with first wells expected to produce in the coming weeks

Average productivity (boepd/well)



More production per well

- Cricaré particularly impacted by production curtailment
- Total production is consistent with PDP + PDNP forecasted CPR performance



More well uptime and less time on maintenance

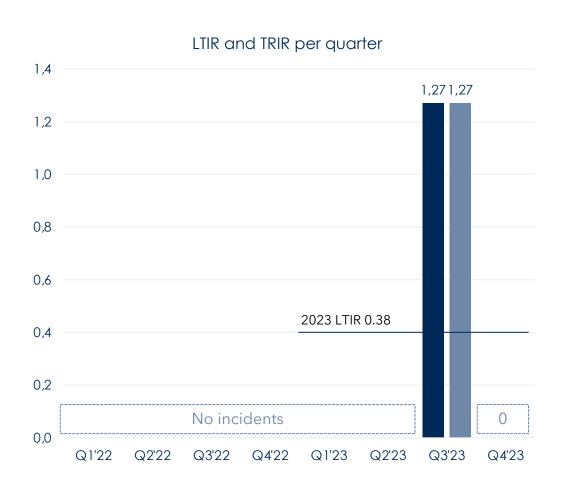
- 29 wells serviced during the quarter (38 in Q3) - lower than planned due to production curtailment efforts
- Well reliability continuously improving, as measured by MTBF

¹ - Mean Time Between Failure



Fourth quarter 2023 HSE performance

Maintaining solid record of no injuries



- No injuries reported this quarter
- Average LTIR for 2023 low at just 0.38 with one injury since operations began.
- Actively improving safety culture, encouraging increased reporting of near miss incidents
- Three reportable spills of hydrocarbons to the environment during the quarter
- The Company follows the Heinrich safety pyramid theory and takes all such incidents as valuable learning that will strengthen the HSSE performance going forward.

Building excellence with strong leadership, board, personnel and key partners

Management



Scott Aitken President **Executive Committee**



Michael Stewart Co-founder CEO



Torgeir Dagsleth Group CFO



Thomas Kandel Investment Director



Juan Alves **SVP** Operations



Rogerio Vasques SVP Development









Key operations personnel



Fatima Ribeiro ESG Manager



Alessandro Pinho Production Manager



Giovanna Siracusa General Manager



Anderson Hupp Rigs and Services Manager



Gabriele Mascarenhas IMS Manager

~1500 contractor personnel in operations

~300 personnel

Board of Directors



Erik Tiller Executive Chairman



Robert Lawson Board member



Rune Olav Pedersen Board member



Pedro Magalhâes Board member



Martin Bachmann Board member



Denis Chatelan Board member



José A. S. Martins Board member

Key partners

Seacrest



- Mercuria is the offtake and marketing partner for both Cricaré and Norte Capixaba
- Mercuria owns approximately 30% of the Company
- Both Seacrest Group and Mercuria have been heavily involved since the inception of Seacrest Petroleo, from acquisitions to financing activities

Company presentation - January 2024 Q4'23 | 29